

Enhanced LEACH Multipath Based Energy Efficient Routing for Wireless Sensor Network

Gaikwad Ranjitkumar Sharnappa¹, Satish Kannale², Vireshkumar Swamy³

M.Tech. Student, Department of ECE, BKIT, Bhalki, India¹

Associate Professor, Department of ECE, BKIT, Bhalki, India²

Lecturer, Department of ECE, MUIMT, Udgir, India³

Abstract: Wireless sensor networks are widely used in many applications now days. WSN's equipped with large number of wireless sensors programmed to sense physical parameters and transmit to remote location. Sensors composed of battery having limited power constraint. This lead many routing protocols designed for WSN to use energy efficiently. One of the most popularly used energy efficient clustering protocol is LEACH. In this work we propose multipath LEACH protocol based on LEACH. The main intention of this protocol is to offer energy efficient and robust communication. This is achieved by traffic multiplexing over multiple paths and introducing alternation of the cluster-heads for every given interval of time.

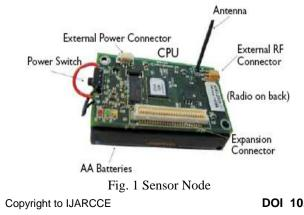
Keywords: Wireless sensor network, LEACH, energy efficient, Multipath.

I. INTRODUCTION

1990's. Wireless sensor network consists of lots of sensor nodes with one or more base station [9]. The sensors are The sensor subsystem: used to sense the environmental independent tiny devices consists of battery power, computation capacity, communication range, memory with transceivers to transmit and receive communication data among sensors and base station. The sensors nodes are randomly deployed in networks and works unattended mode. All sensors are equipped with battery which has limited power source. Therefore it is essential requirement transportation of sensed data. The internal structure of that the resources in the network should be get properly sensor node is as shown in figure utilized.

II. WIRELESS SENSOR NODES

In recent we have made rapid research in the field of mobile computing. The developments in the Micro-Electro Mechanical Systems (MEMS) have made low-cost and low-power WSN [2]. Therefore sensor nodes are inexpensive and smaller in size. Due to widely availability of wireless sensors, WSNs are widely used in many applications nowadays. These tiny nodes collaborate with each other via RF communication in ISM (Industrial, Scientific and Medical) band to form Wireless Sensor Network. Based on application specific wide range of sensors are available following figure for one of the sensor.



Wireless sensor network concept exists since from Each sensor node in the network consists of three subsystems:

parameters such as temperature, humidity, pressure, etc.

The processing subsystem: It has microcontroller which performs the local computations on the sensed data and controlling actions and have internal memory to store processed data.

The communication subsystem: This is responsible for

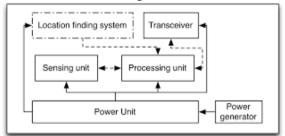


Fig. 2 Structure of Sensor node

III. VARIOUS ISSUES IN WIRELESS SENSOR NETWORK

The major issues that affect the design and performance of a wireless sensor network are as follows [3] [4]. Hardware and Operating System for WSN, Wireless Radio Communication Characteristics, Medium Access Schemes, Deployment, Localization, Synchronization, Network Layer, Transport Layer, Architecture, Security, Fault tolerance and adaptability, Power consumption. Due to node failure rate topology of the sensor network changes continuously.

IV. ROUTING PROTOCOLS IN WSN

Power consumption is one of challenging research issue. Energy or power consumed by the sensor nodes should get minimized resulting sensor nodes should get more energy efficient. To conserve power the node should shut off the radio power supply automatically when they DOI 10.17148/IJARCCE.2015.4613 53



are not in use. Another innovative technique is developed to use efficiently limited energy and maximize the lifetime of the network is to implementing routing protocols such that they perform efficiently and utilize the less amount of energy as possible for the communication among nodes within the network and along with between the networks [5] [6].

In general, depending on the network structure routing protocols can be classified as *protocol operation based*: negotiation based, multi path based, query based, QoS based, coherent based, hybrid. In addition to the above, *routing algorithm based protocols* can be classified into three subcategories namely, proactive, reactive, and hybrid

V. RELEATED WORK 1. Architecture of LEACH protocol

Author [1] introduced the first and most popularly used energy-efficient hierarchical clustering algorithm for wireless sensor networks to reduce power consumption and known as Low-Energy Adaptive Clustering Hierarchy (LEACH). LEACH protocol is based following assumptions that all nodes can transmit with sufficient power to reach the base station, the nodes can use power control to vary the transmit power quantity, and every node has the computational power to support different MAC protocols and execute signal processing functions [7].

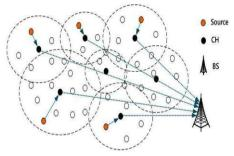


Fig. 3 Architecture of LEACH

Main art of LEACH protocol have algorithms for distributing cluster forming, adaptive cluster forming and cluster head position changing. Distributing cluster forming method ensures self-organization of most target nodes. The adaptive cluster forming and cluster header position changing algorithms ensure to share the energy dissipation fairly among all nodes and extend the life of the whole system at the end.

In LEACH, Cluster-heads are randomly selected by using a distributed algorithm [7] from deployed sensor nodes. It is a cluster based protocol adapting the stochastic model for randomized rotation of Cluster-heads for energy load balancing among sensor nodes in the network. It is based upon rounds in which sensor nodes transmit data to Cluster-head in their assigned time slot. Cluster-heads send aggregated data to Base Station by single hop transmission.

2. LEACH Operation

The LEACH protocol operation is divided into multiple rounds. Each round starts by a set-up phase and after clusters is prepared the steady-state phase start. Then

are not in use. Another innovative technique is developed data will be transferred from the nodes to the base station to use efficiently limited energy and maximize the lifetime through cluster head.



Fig. 4 Operation Time of LEACH

i. Set-up Phase

During the setup phase, the CHs are selected based on an elective percentage of deployed nodes also by considering a factor that so far how many times an individual node performed the role of cluster-head. The selection depends on decision made by the node by choosing a random number between 0 - 1. If selected number is less than a set threshold value T(n) the sensor node becomes a cluster-head for the existing round. Where T(n) is calculated as

$$T(n) = \begin{cases} \frac{p}{1 - p\left(rmod\left(\frac{1}{p}\right)\right)} & n \in G\\ 0 & others \end{cases}$$

Where p - probability of the node being selected as a cluster-head node, r - Number of rounds passed, G - Set of nodes which have not been cluster heads in the previous 1/p rounds, mod - modulo operator.

Once the cluster-head is selected remaining all nodes joins the resultant cluster head as per the broadcast signal strength of the cluster head node. After this cluster set-up phase get finishes for this particular round. When the cluster head allots time slots for members using TDMA technique, the network starts the steady phase.

ii. Steady State Phase

Steady Sate operation is broken into frames, in which nodes send their information to the cluster head at most once per frame in their due time. Cluster head sends the aggregated data to Base-Station (BS) in one hop manner. LEACH is based on rounds and system repeats the clustering and transmission for each round. LEACH earlier existing protocols e.g. outperforms direct communication protocol, minimum-transmission-energy protocol and static clustering protocol in Wireless Sensor Network. Due to various redundant nodes, which observe similar events much more redundant information is available in wireless sensor network which is subsequently cancelled during aggregation process performed by Cluster heads. Our aim in the proposed idea is to utilize the redundant deployed nodes and take them as an advantage for prolonging network life time.

3. Drawbacks of LEACH

It significantly relies on cluster heads rather than cluster members of the cluster for communicating to the base station. Due to this it gains strength issues like failure of the cluster heads. It incurs additional overheads due to the process of cluster head changes in every cycle of the communication. It also incurs overhead due to calculations which leads to the energy incompetence for dynamic clustering in large scale networks. There is no inter-cluster contact in the network because CHs directly communicate with sink. This process requires high range of transmission power in the network. For this only, LEACH is not best



suited for large- scale networks that interns require single hop communication with sink. In LEACH CHs are not cluster heads that, those are far away from base station. uniformly distributed within the cluster that means CHs can be located at the boundaries of the cluster. In LEACH, reach the BS. Such transmissions waste the network's CH selection is random process, which does not take energy consumption of the different nodes within the cluster along with CH into account and this leads to reselecting of CH as the sane node in many simultaneous iteration of data processing in the network [10, 11].

VI. PROPOSED WORK

The anticipated algorithm is base on the concept of Multipath routing [8] in wireless sensor network. The multipath technique overcomes the problems raised in single path or multi hop routing algorithm. As we have seen that in sensor network in between sensor node and base station multiple number of paths are available. In below we discuss the principal and operation proposed algorithm.

As that of LEACH the proposed protocol also works in rounds and gets divided into setup phase followed by steady state phase [1]. In the setup phase the cluster heads are selected. Between of 0 and 1 a random number is elected by the sensor node. If chosen value is less than threshold value T(i) then node will elected as cluster head otherwise work as normal node the. In order to increase the energy efficiency the threshold function is modified as follows:

$$T(n) = \left(\frac{p}{1 - p * mod\left(t, round\left(\frac{1}{p}\right)\right)} - p * k\right)$$

Where the p is the probability and k is number of normal sensor nodes for that round.

Once the cluster heads are formed remaining member node join to the nearer cluster head. In steady state phase is the sensor nodes sends aggregated data to the base station if they are closer else information passed to the nearest cluster head and he will forward this information to the base station using shortest multipath to achieve higher lifespan. In this algorithm we have assumed that the sensor nodes know their location using GPS.

In this work we propose a routing protocol called multipath LEACH based on LEACH protocol to balance the energy consumption of sensor nodes in order to solve the overload energy consumption problem. In hierarchical routing protocols, the number of cluster heads plays important role and affects the performance of routing protocols. If the cluster heads are less in number each cluster head needs to cover larger distance, this will lead the problem that some cluster-members get far from their cluster heads and consume much more energy. As the communication between cluster heads and sink node consumes more energy than common nodes, the excessive number of cluster-heads will increase the energy consumption of the whole network and shorten the network lifetime. Therefore, it is necessary to select optimal cluster head number to make the energy consumption minimum.

In LEACH, some of the nodes have to select as a These nodes data has to go through a long distance to energy and are called extra transmissions. In order to solve the extra transmission problem, we made a change in the set-up phase of the LEACH algorithm. In this phase, once the cluster heads are selected, the other sensor nodes do not necessarily select the closest node. Among the cluster heads that, in comparison to them, have a shorter distance to the BS, these nodes select the closest cluster head and inform it that it will become a member of the cluster. If such a cluster head does not exist, it will not be the member of any clusters and will send its data directly to the BS.

In multipath LEACH protocol, the numbers of paths are introduced. This gives information about how long the cluster head from the sensing node. This knowledge is helpful for selecting the nearest cluster-head node. Duo to this energy gets saved and decreases messaging needed to communicate between cluster head and sensor node. Aim of this protocol is to provide considerably energy-efficient and robust communication. This can be achieved doing load balancing at Network level which involve traffic multiplexing over multiple paths and second at cluster level by introducing rotation of the cluster heads each interval of time. This avoids energy decay resulting from using continuously the same path for communication for a long period. The multi path technique can also be used when path failure occurs; an alternative path used without tampering quality of service.

VII. **RADIO ENERGY DISSIPATION MODEL**

Wireless communication is the main part of energy dissipation in WSN. The same energy dissipation model as in [1] is used here. To achieve an acceptable signal-tonoise ratio (SNR) in transmitting k bit message over a distance d, the energy cost of transmission (ETx) and reception (ERx) are given by:

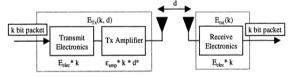


Fig. 5 Radio Energy Dissipation Model

$$E_{Tx}(k,d) = \begin{cases} k \times E(elec) + (k \times E_{fs} \times d^2) & d < d_0 \\ k \times E(elec) + (k \times E_{mp} \times d^4) & d > d_0 \end{cases}$$
Where,

k is the number of bits transmitted

d is the distance between transmitter and receiver d_o is the constant referred as crossover distance.

$$d_0 = \sqrt{\frac{E_{fs}}{E_{mp}}}$$

Depending on the transmission distance both the free space E_{fs} and the multi-path fading E_{mp} channel models are used.

The energy consumption of receiving k-bit data is $E_{Rx}(k) = k \times E(elec)$

DOI 10.17148/IJARCCE.2015.4613



As communication cost is considered to be much larger than computational cost, so the contribution of Making assumptions, all nodes are unmovable with same computations to the energy consumption is considered to be negligible in this analysis. The assumed energy required for running the transmitter and *receiver electronic* circuitry E(elec) is 50nJ/bit and for acceptable SNR required energy for transmitter amplifier for free space propagation E_{fs} is 100pJ/bit/m2 and for two ray ground \mathbf{E}_{mp} is 0.0013pJ/bit/m4. The energy for data aggregation is set as $\mathbf{E}_{DA} = 5 \text{ nJ/bit/ signal}$. The crossover distance \mathbf{d}_0 is assumed to be 87m.

1. System assumptions

Following assumptions are made for proposed algorithm:

- 1. The Network is homogeneous that all nodes have equal initial energy at the time of deployment.
- 2. The Network is static and nodes are distributed randomly.
- 3. There exists only one base station, which is placed in the middle (50, 50).
- 4. The Energy of sensor nodes cannot be recharged after deployment of network.
- 5. Sensor nodes are equipped with GPS so aware about their location.
- 6. No power and computational constraints in Base-Station (BS).
- 7. Deployed Nodes can use power control to vary the amount of transmission power, which depends on the distance to the receiver.

2. Simulation Parameters

The simulation of LEACH, multigroup - LEACH and multipath-LEACH has 100 sensor nodes are randomly distributed in an area of 100 m x 100 m. BS is put at the location with x = 50, y = 50. The bandwidth of data channel is set to 1 Mbps, the length of data messages is 4000 bytes and packet header for each type of packet was 25 bytes. The number round is set to 10000s. When a node uses energy down to its energy threshold, it can no longer send data and is considered as a dead node.

Sr. no.	Simulation parameters	Values used
1.	Number of sensor nodes (N)	100
2.	Network area (MxM)	100x100
3.	Location of base station (x,y)	50,50
4.	E _{elec} (transmission & reception energy per bit)	50 nJ
5.	E _{fs} (Transmit amplifier energy dissipation of free space model)	10 pJ/bit/m2
6.	E_{mp} (Transmit amplifier energy dissipation of two model)	0.0013 pJ/bit/m4
7.	E ₀ (Initial energy of deployed node)	0.5J, 2J
8.	E _{da} (data aggregation energy per bit)	5 nJ
9.	K (number of bits in a packet)	1000 bits
10.	d ₀ (Cross over distance)	87 m
11.	$E_{TX} = E_{RX}$	5 µJ

Table 1. Simulation Parameters

VIII. ALGORITHM OF MULTIPATH LEACH

initial energy.

Stage i In this stage the sensor nodes are deployed randomly

Stage ii Divide the sensor nodes in smaller parts depending on their location

Stage iii Start the round; Find the energy level of each node.

Stage iv Form cluster head for each partition from above information

Stage v Find the shortest path between sensor node and base station

Stage vi Start the communication from sensor node to selected cluster head,


Stage viiselected cluster head to nearest cluster head and at end to base station

Stage viii Calculate residual energy

Stage ix Repeat rounds until all node dies

IX. SIMULATION RESULTS AND DISCUSSION 1. **Simultion of Multipath LEACH Enabanced**

The figure shows the simulation of multipath LEACH. In simulation of multipath LEACH the area is divided into small cells (groups) and each area is having a cluster head, so the nodes of that area will communicate with that cluster head only. The cluster head which is closer to base station get directly communicated with base station. Those cluster heads far away from the base station, they sends their information to base station through their cluster heads which are located to closer.





We compare multipath - LEACH with LEACH and multigroup -LEACH based on two performance metrics: total energy consumption and lifetime. Multipath -LEACH protocol has more residual energy than LEACH and multigroup - LEACH. Following table shows the list of figures for node died in respect to round.

Table 2. Evaluation of Network Life Time of LEACH,

Multigroup LEACH and Multipath – LEACH

Initial	Protocol	No. of Rounds		
Energy		FND	HND	LND
	Leach	28	69	73
0.5 J	Multigroup - Leach	371	635	848
	Multipath- Leach	1108	1774	2798

Copyright to IJARCCE

2.



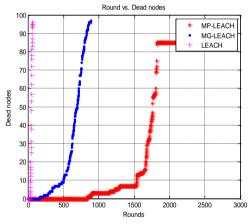
	Leach	111	181	239
2 J	Multigroup- Leach	810	2590	3890
	Multipath – Leach	5246	6850	11063

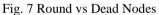
FND: First node dies; HND: Half node dies; LND: Last node dies

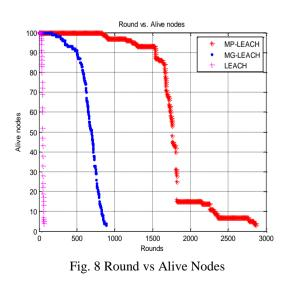
3. Discussion

The simulation result demonstrates the relative behaviour of LEACH, multigroup LEACH and multipath -LEACH discussed. Algorithms with parameters values total number of sensor nodes N = 100, probability p = 0.1, with initial energy $E_0 = 0.5$ J. Graphs are plotted with parameters dead nodes, alive nodes and residual energy are taken at y-axis and different time steps (Rounds) were taken on x-axis.

The following figures indicates round Vs dead nodes, round Vs alive nodes and round vs. residual energy shows the network life time of LEACH, multigroup LECAH and multipath LEACH. In round Vs dead nodes the network life time of multipath LEACH is more as compared to multipath LEACH is more as compared to LEACH and LEACH and multigroup LEACH. When the initial energy is $E_0 = 2J$, the network life time of multipath LEACH is 2798 rounds approximately.







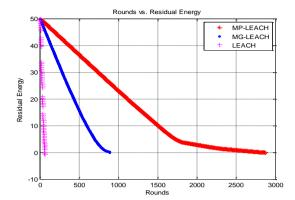


Fig. 9 Round vs Residual Energy

The simulation result showing relative behaviour of above discussed algorithms with parameters values n =100, $\mathbf{p} = 0.1$, $\mathbf{Eo} = 2$ J. The below figures round Vs dead nodes, round Vs alive nodes and round Vs residual energy shows the network life time of LEACH, multigroup LECAH and multipath LEACH.

In round vs. dead nodes, the network life time of multigroup LEACH. When the initial energy is Eo = 2 J, the network life time of multipath LEACH is 11076 rounds approximately.

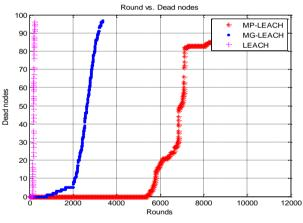


Fig. 10 Round vs Dead Nodes

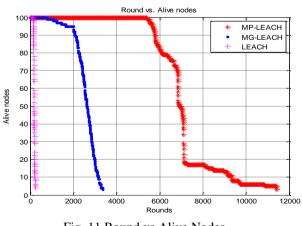


Fig. 11 Round vs Alive Nodes



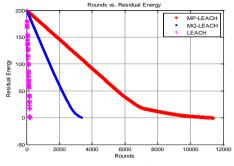


Fig. 12 Round vs Residual Energy

X. CONCLUSION AND FUTURE WORK

Conclusion

The LEACH is one of the most popular algorithms used in WSN for routing the packets in the network. The proposed algorithm is capable of searching multiple paths Here, LEACH and its advance multigroup LEACH protocol compared with multipath LEACH. The simulation results shows energy consumption of both are maximum as compared with multipath LEACH. Hence multipath LEACH is most efficient among these and best suited.

Future Work

The future work will be focusing, still there is a need to decrease the energy utilization of the nodes while transmitting and receiving making advanced in multipath routing. So it will increase the life time of the network. Further work to improve the algorithm support for node mobility.

REFERENCES

- Wendi B. Heinzelman, Anantha P. Chandrakasan, and Hari Balakrishnan, "An Application-Specific Protocol Architecture for Wireless Microsensor Networks", IEEE transactions on wireless communications, vol. 1, no. 4, october 2002 pp. 660-669.
- [2] K. Padmanabhan and Dr. P. Kamalakkannan "Energy-efficient Dynamic Clustering Protocol for Wireless Sensor Networks", International Journal of Computer Applications (0975 – 8887), Volume 38– No.11, January 2012
- [3] Gowrishankar.S, T.G.Basavaraju, Manjaiah D.H, Subir Kumar Sarkar, "Issues in Wireless Sensor Networks", Proceedings of the World Congress on Engineering 2008 Vol I, WCE 2008, July 2 - 4, 2008, London, U.K.
- [4] Ajay Jangra, Swati, Richa, Priyanka, "Wireless Sensor Network (WSN): Architectural Design issues and Challenges", (IJCSE) International Journal on Computer Science and Engineering, Vol. 02, No. 09, 2010, pp. 3089-3094
- [5] Alakesh Braman, Umapathi G. R, "A Comparative Study on Advances in LEACH Routing Protocol for Wireless Sensor Networks: A survey" International Journal of Advanced Research in Computer and Communication Engineering, Vol. 3, Issue 2, February 2014, pp. 5683-5690
- [6] Monica R Mundada, Savan Kiran, Shivanand Khobanna, Raja Nahusha Varsha and Seira Ann George, "A STUDY ON ENERGY EFFICIENT ROUTING PROTOCOLS IN WIRELESS SENSOR NETWORKS", International Journal of Distributed and Parallel Systems (IJDPS) Vol.3, No.3, May 2012, pp. 311-330.
- [7] Wendi Rabiner Heinzelman, Anantha Chandrakasan, and Hari Balakrishnan, "Energy-Efficient Communication Protocol for Wireless Microsensor Networks", Proceedings of the 33rd Hawaii International Conference on System Sciences – 2000.
- [8] Jing Yang, Mai Xu, Wei Zhao and Baoguo Xu, "A Multipath Routing Protocol Based on Clustering and Ant Colony Optimization for Wireless Sensor Networks", Sensors 2010, 10, 4521-4540; doi:10.3390/s100504521

- [9] Yash Arora, Himangi Pande, "Energy Saving Multipath Routing Protocol for Wireless Sensor Networks", Int. Journal of Engineering Research and Applications, Vol. 3, Issue 5, Sep-Oct 2013, pp.152-156.
- [10] Mortaza Fahimi Khaton Abad, Mohammad Ali Jabraeil Jamali, "Modify LEACH Algorithm for Wireless Sensor Network", IJCSI International Journal of Computer Science Issues, Vol. 8, Issue 5, No 1, September 2011.
- [11] Lan Tien Nguyen, Xavier Defago, Razvan Beuran, Yoichi Shinoda, "An Energy Efficient Routing Scheme for Mobile Wireless Sensor Networks", IEEE ISWCS 2008.

BIOGRAPHIES



Gaikwad Ranjit born in Udgir, Dist. latur, India in 1979. He received BE degree in Electronics from Shyamlal College of Engineering under Swami Ramandand Teerth Marathwad University, Nanded in 2002. He is Microsoft certified on 2003

platform with certifications MCP, MCSA (messaging), MCT. He worked as a lecturer in MUIMT Udgir. He is currently pursuing M. Tech in digital communication and networking Vishveshwarayya Technological University Belgaum, India. He has published two papers in the area of Ad-hoc network and WSN. His area of interest is in computer networking.



Satish Kannale born in Bhalki, Bidar district, india, in 1975. He received BE degree in Electronics and Instrumentation from PDA College of Engineering under Gulbarga University, Gulbarga in 1999. And Master of Technology in ECE department, specialization Microwave and millimeter wave

from Maulana Azad National Institute of Technology, Bhopal (MP), India. Presently working as a Associate professor in BKIT Bhalki, Affiliated VTU Belgaum, India. He has published 10 papers in the area of Ad-hoc network and WSN and VLSI. His areas of interest are in computer networking, Microwave and VLSI.



Veereshkumar Swamy received his B.E. degree in Electronics and Telecommunication Engineering from Rural Engineering College, Bhalki, India, presently known as Bheemanna Khandre Institute of Technology under Visvesvaraya Technological University,

Belgaum and M.Tech degree in Digital Communications from Basaveshwar Engineering College, Bagalkot, India. Currently he is working as a Lecturer in Electronics and Telecommunication Engineering Department at MUIMT Udgir, Swami Ramandand Teerth Marathwad University, Nanded. His areas of interest are Digital Communications, Wireless Sensor Networks, Network Security and Image Processing.

Copyright to IJARCCE